

ASX ANNOUNCEMENT

24 July 2024

# **Quarterly Activities Report for the Period Ending 30 June 2024**

## HIGHLIGHTS

## Tumblegum South Gold Project Scoping Study Updated

- Scoping Study<sup>1</sup> updated to reflect the sustained increase in gold price.
- At gold prices from AUD\$3,000 to AUD\$3,800/oz, the updated Production Target for the Project ("**Updated Production Target**") ranges from approximately:
  - 167kt at 2.43g/t producing 11.8koz gold, to
  - 255kt at 2.16g/t producing 15.9koz gold.
- The Updated Production Target generates an undiscounted accumulated cash surplus after payment of all working capital costs, but excluding pre-mining capital requirements, of approximately \$9.4M to \$19.6M.
- Mining is contemplated as a single campaign over approximately **18-months.**
- Pre-mining capital and start-up costs are estimated to be approximately **\$0.7M to \$1.5M.**
- Sensitivity of the base case scenario to gold price was assessed. Results suggest that **project** economics are robust for a broad range of gold prices.

## Corporate

This report summarises the exploration and corporate activities of Star Minerals Limited ("Star" or "the Company") during the quarter ended 30 June 2024.

At the end of the quarter the Company had a cash position of \$435,000.

A placement of ordinary shares to new and existing sophisticated investors was completed during the quarter, raising \$264,000 at 3 cents per share.<sup>2</sup>

Participants in the placement received one free attaching option for every one ordinary share subscribed for. The unlisted options are exercisable at 6 cents and expire on 31 October 2026.

Funds raised from the placement will allow the Company to advance scoping and environmental studies at the Company's Tumblegum South gold Project, exploration activities at the West Bryah copper gold Project and provide additional working capital.

Subsequent to the quarter end, a Share Purchase Plan ("SPP") was completed under the same terms as the Placement and raised \$240,000.<sup>3</sup> The shortfall to the SPP of \$60,000 was placed by the Lead Manager to the SPP, Caravel Securities Pty Ltd, on 19 July 2024.

<sup>&</sup>lt;sup>1</sup> See Star Minerals Limited (ASX: SMS) ASX Announcement dated 20 May 202 titled: 'Positive Updated Scoping Study for Tumblegum South'

<sup>&</sup>lt;sup>2</sup> See Star Minerals Limited (ASX: SMS) ASX Announcement dated 06 June 2024 titled: 'Placement and Share Purchase Plan'

<sup>&</sup>lt;sup>3</sup> See Star Minerals Limited (SMS) ASX announcement dated 10 July 2024 'Share Purchase Plan Results'



Participants in the SPP and SPP shortfall received one free attaching option for every one ordinary share subscribed for. The unlisted options are exercisable at \$0.06 and expire on 31 October 2026.

#### **Management Comments**

Commenting on the June quarter Ian Stuart said,

"The sustained increase in the gold price encouraged Star to re-evaluate its scoping study. We have also been encouraged with further exploration potential with the interpreted high-grade lodes identified at Tumblegum South.

The Positive Updated Scoping Study has demonstrated the value and viability of the Tumblegum South Gold Project over a broad range of gold prices. After discussions with interested parties and considering a sustained increase in the gold price, better understanding of processing and transport costs likely to be incurred, the study has been updated to better reflect the underlying value. The Study remains positive with an increased underlying base case even after absorbing increased assumptions for costs and capital costs incurred."

Star Minerals Limited (ASX: SMS, "the Company" or "Star Minerals") is pleased to provide its Quarterly Activities Report for the quarter ended 30 June 2024.

The Company has two projects, a gold Mineral Resource at Tumblegum South, 40km south of Meekatharra and the West Bryah copper-gold exploration project, 120km northwest of Meekatharra.

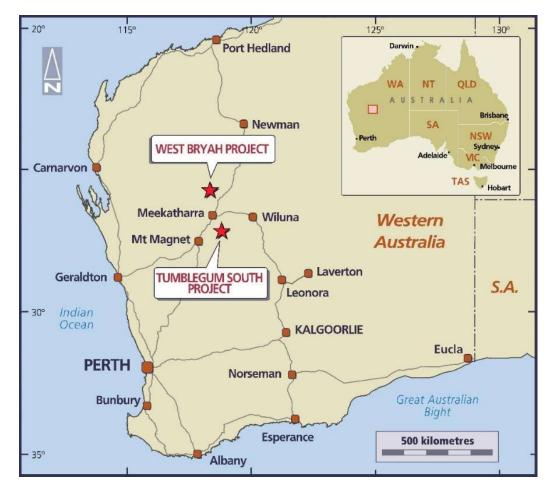


Figure 1: Star Minerals Limited Project Locations



### **Next Steps**

- Planning and ground truthing of Reverse Circulation drill program at Tumblegum South to test for Resource Extensions on interpreted structural targets that have potential to be additional gold-bearing thrust duplex lodes, as identified by Structural Geology Consultant.
- Surface geochemical sampling program planning and target generation, at the West Bryah Gold Base Metals Project.
- Ongoing project generation and evaluation.

## **Tumblegum South Gold Project – Updated Scoping Study**

#### **Key Study Outcomes and Assumptions**

The Updated Scoping Study is based on the May 2023 Tumblegum South mineral resource estimate described in Star's announcement to the ASX on 29 May 2023<sup>4</sup>. The resource model was prepared by Entech, an independent competent person in accordance with the JORC Code (2012) and includes estimates classified as Indicated and Inferred. Orelogy's study included generating an optimal pit geometry utilising Whittle optimisation software.

Based upon the resource estimate model, slope parameters and the cost structure applied, the Updated Production Target outlined via pit optimisation at gold prices AUD\$3,000 to AUD\$3,800/oz, ranges from approximately:

- 167kt at 2.43g/t producing 11.8koz gold recovered and an undiscounted accumulated cash surplus of \$9.4M, excluding pre-mining capital requirements.
- 255kt at 2.16g/t producing 15.9koz gold recovered and an undiscounted accumulated cash surplus of \$19.6M, excluding pre-mining capital requirements.

Project sensitivities were examined for a range of gold prices demonstrating that Project economics are robust with positive outcomes returned for gold prices ranging from AUD\$2,000 to AUD\$4,000 per ounce.

A Base Case at AUD\$3,400 per ounce gold price was used to assess the components of Inferred and Indicated Mineral Resources. The range of the Updated Production Target outlined via pit optimisation at the Base Case for a range of toll treatment and road haulage costs is set out below:

- Lowest cost option 257kt at 2.14g/t producing 15.9koz gold recovered and an undiscounted accumulated cash surplus of \$15.6M.
- Mid cost option 181kt at 2.37g/t producing 12.4koz gold recovered and an undiscounted accumulated cash surplus of \$14.7M.
- High cost option 170kt at 2.43g/t producing 11.9koz gold recovered and an undiscounted accumulated cash surplus of \$12.0M.

<sup>&</sup>lt;sup>4</sup> See Star Minerals Limited (SMS) ASX announcement dated 29 May 2023 'Tumblegum South Mineral Resource Update'



Approximately 60-65% of the total Updated Production Target resulting from the Updated Scoping Study is based on Indicated Mineral Resources, and approximately 35-40% is based on Inferred Mineral Resources. There is a low level of geological confidence in Inferred Mineral Resources and there is no certainty that further drilling will result in the determination of Measured or Indicated Mineral Resources or that the Updated Production Target will be realised. Although some of the Inferred Mineral Resources occur at shallow depths, there is sufficient, easily mined and readily accessible Indicated Mineral Resources to be deferred to the latter processing (starting after month 12 or later) of the Project. This will mitigate the risk to the project as it can be grade controlled and resampled prior to processing.

No allowance was made for capital or start-up costs in the optimisation analysis stated above. The capital and start-up costs are comprised of the costs associated with, but not limited to mobilisation, site establishment, pre-mining earthworks, access and haulage road and demobilisation. These costs have been estimated for the purposes of the Updated Scoping Study at approximately \$1.1M and can be represented as a range from \$0.7M to \$1.5M to reflect the accuracy of cost parameters used in the study which is considered to be +/- 35%. To estimate working capital requirements, an approach was taken to produce mine schedules for the range of options at the Base Case gold price at AUD\$3,400 per ounce, was evaluated using the same cost and revenue assumptions, with the maximum cash drawdown allocated as working capital.

Based upon this approach the total working capital requirements were estimated to range from approximately \$1.0M to \$2.4M, with \$1.7M for the Mid cost option. The pits for each option are estimated to have a mine life of less than 15 months with maximum cash drawdown occurring between months 3 to 5.

To achieve the range of outcomes indicated in the Updated Scoping Study, funding of approximately \$2.8M (based on a range of between \$1.7M to \$3.9M) will likely be required for capital, start-up costs and working capital requirements.

Project Area	Resource Category	Weathering	Tonnes (kt)	Grade (g/t Au)	Gold ounces (koz)
				-	
		Transitional	25	2.99	2
	Indicated	Fresh	312	2.48	25
Tumblegum		Subtotal	337	2.52	23 27
South		Transitional	40	1.76	2
	Inferred	Fresh	239	2.03	16
		Subtotal	279	1.99	18
	Total			2.28	45

 Table 1. Tumblegum South – May 2023 Mineral Resource Estimate at 0.5g/t cut-off by Weathering status

\*Tonnages are dry metric tonnes. Minor discrepancies may occur due to rounding.

This Mineral Resource estimate includes Inferred Mineral Resources, which are unable to have economic considerations applied to them, and there is no certainty that further sampling will enable them to be converted to Measured or Indicated Mineral Resources.

The existing mining lease ML51/888 is directly along strike from the Tumblegum Pit which was mined by Dominion during the 1987–1992 Gabanintha Gold Mine Joint Venture.

4



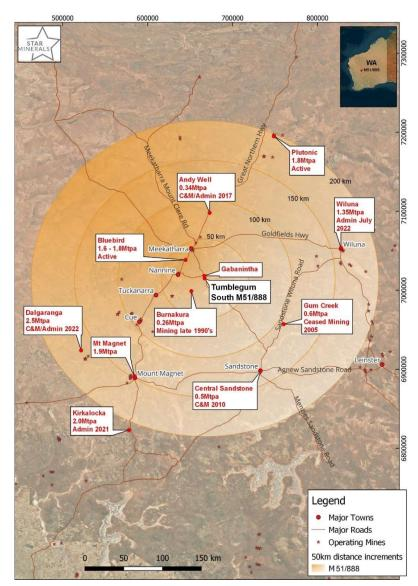


Figure 2: Location map and relevant infrastructure in the area

## West Bryah Copper Gold Project

### **Regional Setting**

Including the recent tenement acquisitions, the West Bryah exploration licences cover an area of 694km<sup>2</sup> over 10 tenements. The tenements cover the large regional East-West trending Padbury Synform, which feature lithological units of the Robinson Range, Wilthorpe formation and Labouchere formation within the centre and the renowned Narracoota formation on the Northern and Southern limbs.

The West Bryah Project is located east of, and partially within the same geological sequence as the Livingstone Gold Project, currently operated by Metal Bank Limited (ASX:MBK). The MBK Homestead project shows an Indicated and Inferred Mineral Resource of **40,300 oz Au** @ **1.42g/t gold**,<sup>5</sup> while the nearby MBK Kingsley deposit hosts an Inferred Resource of **30,500oz Au** @ **1.42 g/t**<sup>6</sup> as an open resource with potential to carry through into the tenements currently owned by Star Minerals.

<sup>&</sup>lt;sup>5</sup> MBK ASX Release 21 February 2023 "Livingstone delivers updated shallow Mineral Resource at Homestead"

<sup>&</sup>lt;sup>6</sup> MBK ASX Release 18 January 2022 "Kingsley Deposit Maiden Mineral Resource Estimate and updated Exploration Target"



Other major areas of interest within the Company's tenements include the Yarlarweelor Gneiss Complex for potential pegmatite exploration and the Despair Granite which hosts the local Wilthorpe Mine (Au Mine).

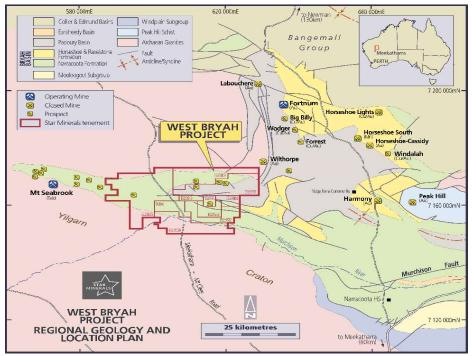


Figure 3 Tenement map West Bryah Project

### **Next Steps**

The West Bryah Project has numerous gold targets. Star is reviewing structural geology to define the best drill positions. In conjunction, soil programs with methods demonstrated to be effective at the neighbouring Livingstone Project (Metal Bank Limited, ASX:MBK).

## **Future Activities Planned**

- Target generation and testing of interpreted high-grade lode potential identified at the Tumblegum South Gold deposit.
- Environmental and other regulatory permitting, project generation and general working capital requirements.
- Review all previous drilling with the benefit of the latest Tumblegum Resource Model (provided by the structural geological consultant) and the typical distribution of gold in duplex structures.
- The Company will advance any negotiations with third parties, wishing to evaluate the Project as potential ore feed for existing processing operations as they arise and will update the market accordingly should any commercial agreement be reached.

6



## Cautionary Statement – Update Positive Scoping Study for Tumblegum South

#### **Cautionary Statement**

The Updated Scoping Study referred to in this announcement has been undertaken to determine the viability of open pit mining and third-party toll treatment of the Tumblegum South gold deposit. It is a preliminary technical and economic study of the potential viability of the Project. It is based on low level technical and economic assessments that are not sufficient to support estimation of ore reserves. Further evaluation work and appropriate studies are required before Star will be able to estimate any ore reserves or to provide any assurance of an economic development case.

The Updated Scoping Study is based on the material assumptions outlined below. These include the availability of funding. While Star considers all the material assumptions to be based on reasonable grounds, there is no certainty that they will prove to be correct or that the range of outcomes indicated by the Scoping Study will be achieved.

To achieve the range of outcomes indicated in this Updated Scoping Study funding of the order of \$1.7 million to \$3.9 million will likely be required. Investors should note that there is no certainty that Star will be able to raise that amount of funding when needed. It is also possible working capital may only be available on terms that may be dilutive to or otherwise affect the value of Star's shares. It is also possible that Star could pursue other 'value realisation' strategies such as a sale, partial sale or joint venture of the Project. If it does, this could materially reduce Star's proportionate ownership of the Project.

Given the uncertainties involved, investors should not make any investment decisions based solely on the results of the Scoping Study.

### **CORPORATE ACTIVITIES**

#### **Capital Structure**

At 30 June 2024, the Company had 84,722,799 ordinary shares on issue, 12,500,000 listed options exercisable at \$0.30 expiring on 15/10/2024, 2,000,000 unlisted options exercisable at \$0.30 expiring on 15/10/2024, 23,800,000 unlisted options exercisable at \$0.06 expiring on 31/10/2026 and 10,750,000 performance rights.

### **Cash Position**

As at 30 June 2024, the Company had \$435,000 in cash.

### **Additional ASX Information**

During the quarter the Company spent \$63k on exploration and evaluation expenditure. \$20k related to tenement DMP fees and shire rates with the remaining costs attributable primarily to geological consultants.

No production and development activities were undertaken during the quarter.

The aggregate amount of payments to related parties and their associates included in Section 6.1 of the Appendix 5B cash flows from operating activities was \$20k for Directors' fees.



## Tenements

According to Listing Rule 5.3.3, the Company provides the following information in relation to its mining tenements.

Project	Tenement	Registered Holder	Beneficial Interest	Location	Status
Tumblegum South Project	M51/888	White Star Minerals Pty Ltd	100%	Western Australia	Granted
	L51/112	White Star Minerals Pty Ltd	100%	Western Australia	Granted
West Bryah Project	E51/2069	Star Minerals Limited	100%	Western Australia	Granted
	E52/3553	Star Minerals Limited	100%	Western Australia	Granted
	E52/3635	MW Minerals Pty Ltd	100%	Western Australia	Granted
	E52/3737	Star Minerals Limited	100%	Western Australia	Granted
	E52/3739	Star Minerals Limited	100%	Western Australia	Granted
	E52/3802	Star Minerals Limited	100%	Western Australia	Granted
	E52/3803	Star Minerals Limited	100%	Western Australia	Granted
	E52/3804	Star Minerals Limited	100%	Western Australia	Granted
	E52/3809	Star Minerals Limited	100%	Western Australia	Granted
	E52/4335	MW Minerals Pty Ltd	100%	Western Australia	Granted

Table 1 Tenements held during the quarter and their area.

For further information, please contact: **Ian Stuart Chairman** +61 8 9226 1860

This announcement has been produced in accordance with the Company's published continuous disclosure policy and has been approved by the Board.



### **ABOUT STAR MINERALS LIMITED**

Star Minerals is focused on development and exploration of its copper and gold projects. The Company will be using the data gathered to complete the required works to bring the Tumblegum South project up to the necessary level for a decision to mine to be made. In addition, it will use the latest exploration techniques as well as results of previous exploration work undertaken by Bryah Resources and other explorers to investigate the potential of both the Tumblegum South and West Bryah projects.

The Board's strategy is to advance the exploration and development of its deposits wherever possible, utilising established mining operations and infrastructure to achieve low risk early production outcomes.

In addition, the Company intends to continue to investigate ways to grow its business by:

- acquisition, application, or joint venturing into areas surrounding and adjacent to the Projects; and
- acquisition, application, or joint venturing into other, unrelated but economically attractive projects compatible with the Company's goals and capabilities if, and when opportunities of this type come available.

#### **Competent Person Statement – Exploration Results**

The information in this announcement that relates to Exploration Results is based on information compiled by Mr Tony Standish, who is a Member of the Australian Institute of Geoscientists. Mr Standish is a consultant to Star Minerals Limited and has sufficient experience of relevance to the styles of mineralisation and types of deposit under consideration, and to the activities undertaken to qualify as a Competent Person as defined in the 2012 Edition of the 'Australasian Code for Reporting of Exploration Results, Mineral Resources and Ore Reserves'. Mr Standish consents to the inclusion in this announcement of the matters based on his information in the form and context in which it appears.

#### **Competent Person Statement – Mineral Resource Estimation**

The information in this announcement that relates to Mineral Resources is based on and fairly represents information compiled by Ms Lisa Milham, (Consultant with Entech Pty Ltd). Ms Milham is a member of the Australian Institute of Geoscientists (AIG). Ms Milham has sufficient experience of relevance to the styles of mineralisation and types of deposits under consideration, and to the activities undertaken to qualify as Competent Persons as defined in the 2012 Edition of the Joint Ore Reserves Committee (JORC) Australasian Code for Reporting of Exploration Results, Mineral Resources and Ore Reserves. Ms Milham consents to the inclusion in this announcement of the matters based on their information in the form and context in which it appears.

#### Competent Person Statement – Updated Scoping Study for Tumblegum South

The information in this report that relates to the Open Pit Mining Scoping Study for Tumblegum South and to the Production Target derived from the Scoping Study is based on information compiled by Mr Jake Fitzsimons, a Competent Person who is a Member or Fellow of The Australian Institute of Mining and Metallurgy and a full time employee of Orelogy Pty Ltd. Mr Fitzsimons has sufficient experience which is relevant to the style of mineralisation and type of deposit under consideration and to the activity which he is undertaking to qualify as a Competent Person as defined in the 2012 edition of the "Australasian Code for Reporting Exploration Results, Mineral Resources and Ore Reserves". Mr Fitzsimons consents to the inclusion in the report of the matters based on his information in the form and context in which it appears.'

# Appendix 5B

## Mining exploration entity or oil and gas exploration entity quarterly cash flow report

Star Minerals Limited	
	Quarter ended ("current quarter")

ABN: 53 648 048 631 30 June 2024

**Current quarter** Year to date Consolidated statement of cash flows (12 months) \$A'000 \$A'000 1. Cash flows from operating activities 1.1 Receipts from customers -1.2 Payments for (a) exploration & evaluation (63) (398)(b) development --(c) production \_ (d) staff costs (68) (272)(e) administration and corporate costs (69)(426)1.3 Dividends received (see note 3) 1.4 Interest received \_ 1.5 Interest and other costs of finance paid 1.6 Income taxes paid --1.7 Government grants and tax incentives \_ 1.8 Other (GST Paid) 3 (13)1.9 Net cash from / (used in) operating (197) (1, 109)activities

2.	Cash flows from investing activitie	es
2.1	Payments to acquire or for:	
	(a) entities	-
	(b) tenements	-
	(c) property, plant and equipment	-
	(d) exploration & evaluation	-
	(e) investments	-
	(f) other non-current assets	-

Con	solidated statement of cash flows	Current quarter \$A'000	Year to date (12 months) \$A'000
2.2	Proceeds from the disposal of:		
	(a) entities	-	-
	(b) tenements	-	-
	(c) property, plant and equipment	-	-
	(d) investments	-	-
	(e) other non-current assets	-	-
2.3	Cash flows from loans to other entities	-	-
2.4	Dividends received (see note 3)	-	-
2.5	Other (provide details if material)	-	-
2.6	Net cash from / (used in) investing activities	-	(67)

3.	Cash flows from financing activities		
3.1	Proceeds from issues of equity securities (excluding convertible debt securities)	264	864
3.2	Proceeds from issue of convertible debt securities	-	-
3.3	Proceeds from exercise of options	-	-
3.4	Transaction costs related to issues of equity securities or convertible debt securities	(21)	(36)
3.5	Proceeds from borrowings	-	-
3.6	Repayment of borrowings	-	-
3.7	Transaction costs related to loans and borrowings	-	-
3.8	Dividends paid	-	-
3.9	Other (provide details if material)	-	-
3.10	Net cash from / (used in) financing activities	243	828

4.	Net increase / (decrease) in cash and cash equivalents for the period		
4.1	Cash and cash equivalents at beginning of period	389	783
4.2	Net cash from / (used in) operating activities (item 1.9 above)	(197)	(1,109)
4.3	Net cash from / (used in) investing activities (item 2.6 above)	-	(67)
4.4	Net cash from / (used in) financing activities (item 3.10 above)	243	828

Consolidated statement of cash flows		Current quarter \$A'000	Year to date (12 months) \$A'000
	Effect of movement in exchange rates on cash held	-	-
4.6	Cash and cash equivalents at end of period	435	435

5.	Reconciliation of cash and cash equivalents at the end of the quarter (as shown in the consolidated statement of cash flows) to the related items in the accounts	Current quarter \$A'000	Previous quarter \$A'000
5.1	Bank balances	435	389
5.2	Call deposits	-	-
5.3	Bank overdrafts	-	-
5.4	Other (provide details)	-	-
5.5	Cash and cash equivalents at end of quarter (should equal item 4.6 above)	435	389

6.	Payments to related parties of the entity and their associates	Current quarter \$A'000
6.1	Aggregate amount of payments to related parties and their associates included in item 1	20
6.2	Aggregate amount of payments to related parties and their associates included in item 2	-
	f any amounts are shown in items 6.1 or 6.2, your quarterly activity report must include a ation for, such payments.	description of, and an

#### Appendix 5B Mining exploration entity or oil and gas exploration entity quarterly cash flow report

7.	<b>Financing facilities</b> Note: the term "facility' includes all forms of financing arrangements available to the entity. Add notes as necessary for an understanding of the sources of finance available to the entity.	Total facility amount at quarter end \$A'000	Amount drawn at quarter end \$A'000
7.1	Loan facilities	-	-
7.2	Credit standby arrangements	-	-
7.3	Other (please specify)	-	-
7.4	Total financing facilities	-	-
7.5	Unused financing facilities available at qu	larter end	-
7.6	Include in the box below a description of each facility above, including the lender, interest rate, maturity date and whether it is secured or unsecured. If any additional financing facilities have been entered into or are proposed to be entered into after quarter end, include a note providing details of those facilities as well.		

8.	Estim	nated cash available for future operating activities	\$A'000	
8.1	Net ca	sh from / (used in) operating activities (item 1.9)	(197)	
8.2		ents for exploration & evaluation classified as investing es) (item 2.1(d))	-	
8.3	Total r	relevant outgoings (item 8.1 + item 8.2)	(197)	
8.4	Cash a	and cash equivalents at quarter end (item 4.6)	435	
8.5	Unuse	ed finance facilities available at quarter end (item 7.5)	-	
8.6	Total a	available funding (item 8.4 + item 8.5)	435	
8.7	Estimated quarters of funding available (item 8.6 divided by 2.20 2.20		2.20	
		the entity has reported positive relevant outgoings (ie a net cash inflow) in item 8.3, answer item 8.7 as "N/A". ise, a figure for the estimated quarters of funding available must be included in item 8.7.		
8.8	If item 8.7 is less than 2 quarters, please provide answers to the following questions:			
	8.8.1 Does the entity expect that it will continue to have the current level of net operating cash flows for the time being and, if not, why not?			
	Answer: Not applicable			
	8.8.2 Has the entity taken any steps, or does it propose to take any steps, to raise further cash to fund its operations and, if so, what are those steps and how likely does it believe that they will be successful?			
	Answer: Not applicable			

8.8.3 Does the entity expect to be able to continue its operations and to meet its business objectives and, if so, on what basis?

Answer: Not applicable

Note: where item 8.7 is less than 2 quarters, all of questions 8.8.1, 8.8.2 and 8.8.3 above must be answered.

#### **Compliance statement**

- 1 This statement has been prepared in accordance with accounting standards and policies which comply with Listing Rule 19.11A.
- 2 This statement gives a true and fair view of the matters disclosed.

Date: 24 July 2024

#### Authorised by: **By the Board**

(Name of body or officer authorising release - see note 4)

#### Notes

- This quarterly cash flow report and the accompanying activity report provide a basis for informing the market about the entity's activities for the past quarter, how they have been financed and the effect this has had on its cash position. An entity that wishes to disclose additional information over and above the minimum required under the Listing Rules is encouraged to do so.
- 2. If this quarterly cash flow report has been prepared in accordance with Australian Accounting Standards, the definitions in, and provisions of, AASB 6: Exploration for and Evaluation of Mineral Resources and AASB 107: Statement of Cash Flows apply to this report. If this quarterly cash flow report has been prepared in accordance with other accounting standards agreed by ASX pursuant to Listing Rule 19.11A, the corresponding equivalent standards apply to this report.
- 3. Dividends received may be classified either as cash flows from operating activities or cash flows from investing activities, depending on the accounting policy of the entity.
- 4. If this report has been authorised for release to the market by your board of directors, you can insert here: "By the board". If it has been authorised for release to the market by a committee of your board of directors, you can insert here: "By the [name of board committee – eg Audit and Risk Committee]". If it has been authorised for release to the market by a disclosure committee, you can insert here: "By the Disclosure Committee".
- 5. If this report has been authorised for release to the market by your board of directors and you wish to hold yourself out as complying with recommendation 4.2 of the ASX Corporate Governance Council's *Corporate Governance Principles and Recommendations*, the board should have received a declaration from its CEO and CFO that, in their opinion, the financial records of the entity have been properly maintained, that this report complies with the appropriate accounting standards and gives a true and fair view of the cash flows of the entity, and that their opinion has been formed on the basis of a sound system of risk management and internal control which is operating effectively.